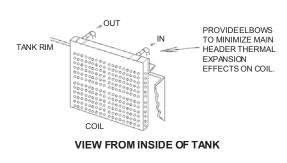




Fluoropolymer Heat Exchanger Installation

HOT WATER OR COOLING APPLICATIONS:



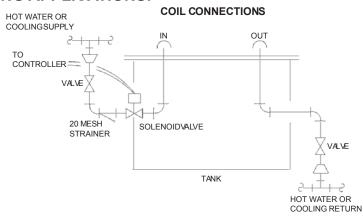
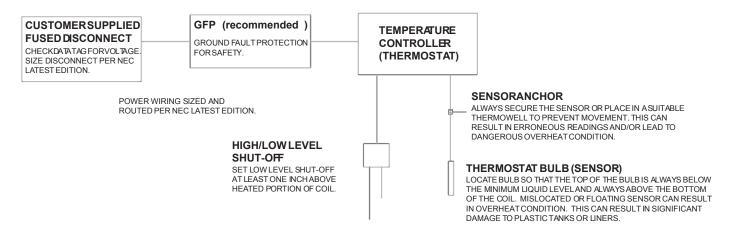


FIGURE 1 CONTROL WIRING DIAGRAM



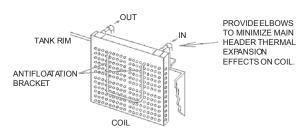
IMPORTANT

Protect coil from physical damage or contact with electrically charged tank.

The use of heating/colling supply and return piping that is compatible with the chemical contents of the tank is strongly encouraged because any coil leak may siphon the tank contents into the system. Coil leaks may cause tank overflows or may siphon tank contents. This risk can be lessened by turning off supply/discharge valving when system is not in use. The use of high/low liquid level detection/alarm systems in conjunction with frequent coil and system inspections are recommended.

Do not exceed the pressure or temperature rating of the coil, as property loss and personal injury may result. Wear protective gloves, clothing and eye wear when installing or servicing this product. Warning: Hot surfaces. Verify temperature, pressure rating and application of exchanger before installation.

STEAM APPLICATIONS:



VIEW FROM INSIDE OF TANK

COIL CONNECTIONS CONTROLLER VACUUM BREAKER (PLASTIC COILS) SOLENOIDVALVE FLOAT/THERMOSTATIC TRAP Safety Factor = 4 20 MESH STRAINER DISCHARGE CONDENSATE TO WASTE TREATMENT WHEN HEATING: PLATING SOLUTIONS or other boiler fouling chemistry VALVE CHECK VALVE TANK STEAM MAIN CONDENSATE CAN BE RETURNED TO BOILER WHEN THE HEATED SOLUTION IS: ALKALINE CLEANER STRAINER DETERGENT CLEANER RINSE or other non-corrosive chemistry

NOTE: For control and electrical wiring, refer to the wiring diagram (figure 1) on reverse.

IMPORTANT

Protect coil from physical damage.

Trap should be mounted 12-18" below outlet of exchanger. Do not install trap above exchanger or discharge to a vertical condensate line above trap/exchanger, as condensate flooding and improper operation will result. Each exchanger should be independently plumbed with a separate valve, trap and strainer.

Relying on a condensate analyzer/diverter to detect a coil leak is not recommended since the reliability of such systems is based on the maintenance received.

Any coil leak can result in tank overflows or the siphoning of the tank contents into the condensate system. Severe damage to the condensate system and the boiler may result.

The use of high/low liquid level detection/alarm systems in conjunction with frequent coil and system inspections are recommended.

Do not exceed the pressure or temperature rating of the coil, as property loss and personal injury may result.

Wear protective gloves, clothing and eye wear when installing or servicing this product.

Warning: Hot surfaces. Verify temperature, pressure rating and application of exchanger before installation.



7010 Lindsay Dr. • Mentor, OH 44060 USA • **USA/CAN**: **800-621-1998** • 440-974-1300 • Fax: 440-974-9561

www.processtechnology.com • E-mail: info@process-technology.com

Revision - Date: 00 - 01/12/2017

M-15-04